
## ROSSEAU 2 REAR LANE TOWNHOMES

ELEVATION A & B 1880 SQ. FT. ALTERNATIVE PLAN 1830 SQ. FT.







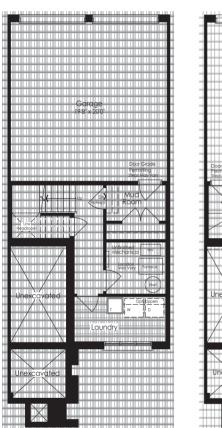


Balcony

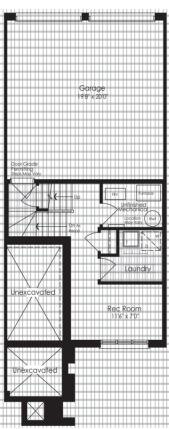
Ensuité

Bedroom 2

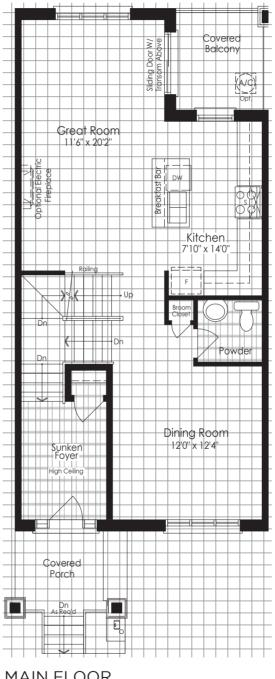
9'6" x 10'0"



GROUND FLOOR Elevation A & B



ALT. GROUND FLOOR Elevation A & B



SECOND FLOOR Elevation A & B

Bedroom 3

9'6" x 10'0"

Primary Bedroom

Coffered Ceiling

W.I.C.

MAIN FLOOR Elevation A & B